
Level Gages...Flush Rigid Plastic



Patent Number 6,532,815

Dial Thermometer

RIGID PLASTIC LEVEL GAGES can be mounted flush against the outside surface of a liquid reservoir with only a small amount of protrusion.

Liquid level gages for flush mounting are used for a multitude of applications, such as on tanks, reservoirs, packaged hydraulic equipment, large steel mill pumps, hydraulic presses, and for any other application where it is desirable to indicate liquid levels.

Liquid level gages are used to determine the liquid level inside a reservoir by visual observation of the level in a transparent sight. The clarity and condition of the liquid can easily be checked. Models with a thermometer will also show the temperature of the liquid.

Break resistant level gages show the liquid level clearly from all sides. These gages are made of clear, transparent, almost unbreakable

Trogamid® nylon which can be furnished in many lengths.

Back mounting gages are used on tanks permitting access to the inside in order to fasten the nuts on the mounting studs, inserted in drilled holes in reservoirs. Front mounting gages are used on reservoirs which do NOT permit access to the inside, therefore, the tank must have two tapped holes, to receive the mounting studs, which are fastened from the outside. Many special gages have been developed for customer's specific applications.

SPECIFICATIONS:

- Pressure
- Temperature
- End Blocks
- Sight
- Seals
- · Mounting Kits

Torque

125 P.S.I. Max. at 72° F.

205° F. Max.

Aluminum Alloy

Round Nylon (Trogamid®, Red Line Tape)

Buna-N

3/4" Sa

Aluminum, Plated Steel

(Shut-off Mounting Kits - Stem, Brass)

Mounting Studs Torqued to 90 IN*LB When Installing Level Gage

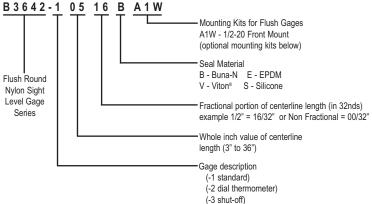
ORDERING EXAMPLE

Please include the following:

 Gage Series Gage Description

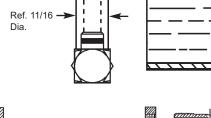
- Mounting Kit
- ·Seal Material
- •Fractional Portion of Centerline Length •Whole inch value (3" to 36")

Example below: (B3642-10516BA1W) a Standard Flush Round Nylon Level Gage, 5-1/2" centerline length, Buna-N seals with front mounting, 1/2-20 thread size.



Front Mounting Bolts

Shut-Off - Front Mount







Centerline Length 3" Thru

Centers of Studs

Centers of

Studs

36" Between

± 1/32 of Play Between

	Front Mount			Back Mount	with NPT Adapters				with NPTF Adapters				with NPSM Adapters				with BSPT Adapters			
	M12 x 1.75	1/2-13	1/2-20	1/2-20	3/4	1/2 NDT	3/8 NPT	1// NDT	3/4	1/2	3/8	1/4	3/4	1/2	3/8	1/4	3/4	1/2	3/8	1/4
	stud	stud	stud	stud	NPT	1/2 191 1	3/0 IVI I	1/4 101 1	NPTF	NPTF	NPTF	NPTF	NPSM	NPSM	NPSM	NPSM	BSPT	BSPT	BSPT	BSPT
-1	M1W	A2W	A1W	B1W	N4W	N3W	N2W	N1W	F4W	F3W	F2W	F1W	P4W	P3W	P2W	P1W	R4W	R3W	R2W	R1W
-2			A1W	B1W	N4W	N3W	N2W	N1W	F4W	F3W	F2W	F1W	P4W	P3W	P2W	P1W	R4W	R3W	R2W	R1W
-3			A1L	B1L	N4L	N3L	N2L	N1L	F4L	F3L	F2L	F1L	P4L	P3L	P2L	P1L	R4L	R3L	R2L	R1L

